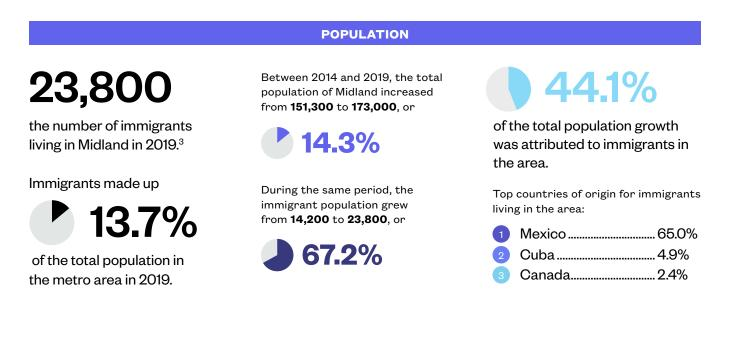
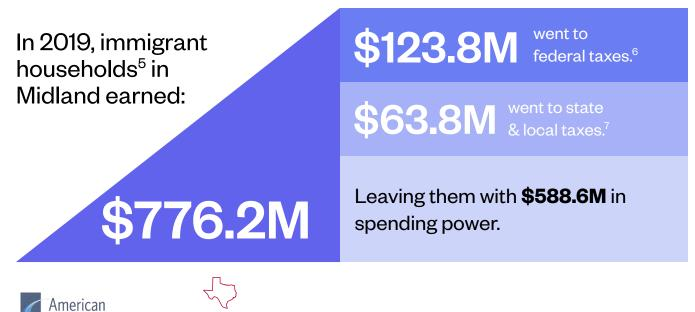
### **New Americans in Midland**

A Snapshot of the Demographic and Economic Contributions of Immigrants<sup>1</sup> in the Metro Area<sup>2</sup>



#### SPENDING POWER AND TAX CONTRIBUTIONS

Immigrants paid a significant amount in federal, state, and local taxes, including property, sales, and excise taxes levied by state and local governments. In 2019, immigrant residents in Midland contributed **\$4.6B** to the metro area's GDP.<sup>4</sup>



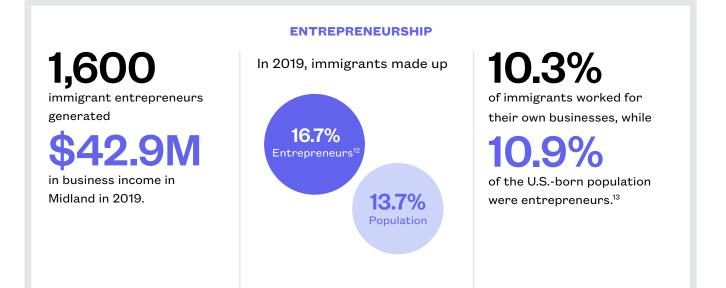
**TEXANS** for

**ECONOMIC GROWTH** 

mmigration



#### 2



#### **EDUCATION**

In fall 2020,

**94** students enrolled in colleges and universities in Midland were temporary U.S. residents.<sup>14</sup>

International students supported

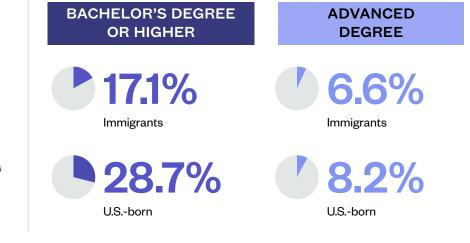
local jobs in the area and these students contributed

\$1.3M in the 2020-21 academic year.<sup>15</sup>

# 5.4%

of the students under age 18 who attended public schools in Midland in 2019 were immigrants.

Share of the Midland's population aged 25 or above that held a:



### **HOUSING WEALTH** Share of residents in Midland who owned their Share of immigrant residents in Midland who homes in 2019: rented their homes in 2019: 67.6% 33.8% 66.2% U.S.-borr Immigrants Total property value of \*\*\*\*\* immigrant households: \*\*\*\*\*\*\*\* **\$1.1B** \*\*\*\*\*\*\* Share of immigrants living in: 61.0% 22.7% Their total annual rent paid was: Apartments Houses 88.5M NATURALIZATION In 2019, 5,000 8,800 immigrants, or immigrants, or 21.2% 37.0% of immigrants in the of immigrants in Midland were area were naturalized likely eligible for naturalization. U.S. citizens.<sup>16</sup>

6,700

of the area's immigrant

They made up

population.

undocumented immigrants<sup>17</sup> lived in Midland in 2019.

28.3%

#### **UNDOCUMENTED IMMIGRANTS**

Mexico was the top country of origin for undocumented immigrants in the area in 2019.

75.4%

of the undocumented population was born in Mexico.

#### REFUGEES

of the immigrant population were likely refugees in 2019.18

In 2019, undocumented immigrant households earned:19

\$7.8M went to federal taxes.<sup>20</sup>

\$6.1M went to state & local taxes.<sup>21</sup>

# \$128.6M

Leaving them with \$114.7M in spending power.

### 21.5%

of undocumented immigrants worked in the mining, quarrying, and oil and gas industry in 2019.

#### **ENDNOTES**

- 1. Estimates provided in this report may slightly undercount the immigrant population. The American Community Survey historically undersamples the immigrant population, especially among lower income, more recently arrived, and less English-fluent immigrant populations.
- 2. Unless otherwise specified, data comes from 5-year samples of the American Community Survey (ACS) from 2014 and 2019 and figures refer to the Midland, Texas, metropolitan statistical area.
- 3. Except where otherwise noted (e.g., "undocumented immigrant" or "DACA-eligible"), we define an immigrant as anyone born outside the country to non-U.S. citizen parents and who resides in the United States. This includes naturalized citizens, green card holders, individuals with temporary immigration status, refugees, asylees, and undocumented immigrants, among others.
- 4. These figures derive from our calculations based on immigrants' share of wage income and self-employment income in the 5-year ACS sample from 2019 and the statistics on GDP from the U.S. Bureau of Economic Analysis.
- 5. Immigrant households refer to those with an immigrant as head of the unit.
- U.S. Congressional Budget Office, The Distribution of Household Income and Federal Taxes, 2018 (Washington, DC: 2021), https://www.cbo.gov/publication/57404.
- 7. Institute on Taxation and Economic Policy, Who Pays? A Distributional Analysis of the Tax Systems in All Fifty States (Washington, DC: 2018), https://itep.org/feature/who-pays-sixth-edition/.
- 8. STEM refers to occupations that require background or expertise in science, technology, engineering, or math.
- 9. We define working age as 16-64 years of age.
- General services include personal services (e.g. laundry services, barber shops, and repair and maintenance), religious organizations, social services, and labor unions.
- Jacob Vigdor, Immigration and the Revival of American Cities: From Preserving Manufacturing Jobs to Strengthening the Housing Market (New York, NY: Americas Society/Council of the Americas and New American Economy, 2013), http://www.newamericaneconomy.org/ wp-content/uploads/2013/09/revival-of-american-cities.pdf.
- 12. This share refers to the total population.
- 13. This share refers to the total immigrant population.
- Data on total student enrollment in the metro area is derived from the Integrated Postsecondary Education Data System maintained by the National Center for Education Statistics.

- Economic data is derived from the International Student Economic Value Tool maintained by NAFSA, the association of international educators.
- 16. Naturalization is the process through which one can become a U.S. citizen, dependent on certain eligibility requirements. We identify immigrants who are potentially eligible for naturalization based on a set of criteria of eligibility identified by the USCIS, such as immigration status, age, English language proficiency, and length of stay in the United States. Learn more here: https://www. americanimmigrationcouncil.org/research/how-unitedstates-immigration-system-works.
- 17. Undocumented immigrants are identified by applying the methodological approach outlined by Harvard University economist George Borjas in his work: George Borjas, The Labor Supply of Undocumented Immigrants (Harvard University, Labour Economics, volume 46, pages 1-3, 2017), https://scholar.harvard.edu/files/gborjas/files/le2017.pdf. Immigrants who do not meet a set of criteria for legal status are identified as being undocumented. More on our methodology here: https://map.americanimmigrationcouncil. org/methodology/.
- 18. Refugees are admitted to the United States based upon an inability to return to their home countries because of a "well-founded fear of persecution" due to their race, membership in a particular social group, political opinion, religion, or national origin. Learn more here: https://www. americanimmigrationcouncil.org/research/how-unitedstates-immigration-system-works.
- Undocumented immigrant households refer to people living in a housing unit with an undocumented immigrant being the head of their unit.
- U.S. Congressional Budget Office, The Distribution of Household Income and Federal Taxes, 2018 (Washington, DC: 2021), https://www.cbo.gov/publication/57404.
- 21. Institute on Taxation and Economic Policy, Who Pays? A Distributional Analysis of the Tax Systems in All Fifty States (Washington, DC: 2018), https://itep.org/feature/who-payssixth-edition/.